

4

ACCOUNTING FOR BUSINESS TRANSACTIONS

You visit the shop of a person known to you and observe the activities he/ she is doing. He/she is selling goods for cash and on credit, collecting payments, making payments to suppliers, instructing the worker to deliver the goods in time, making payments for telephone, carriage, etc. These are all business activities, but cash is not involved in all of them at the time of making transactions. Activities which are in cash terms are called business transactions. You will also find that for every transaction, he/she makes use of a document like bills, cash memos, receipts, etc. These are termed as vouchers. In this lesson, you will learn about business transactions, accounting vouchers, accounting equation and the basic mechanism of accounting.



After studying this lesson, you will be able to

- explain the meaning of source document and accounting vouchers;
- explain the preparation of accounting vouchers;
- explain the meaning of accounting equation;
- explain the effect of business transactions on the accounting equation;
- explain the rules of accounting;
- explain the bases of accounting;
- explain the double entry mechanism.

4.1 SOURCE DOCUMENTS AND ACCOUNTING VOUCHERS

Accounting process begins with the origin of business transactions and it is followed by analysis of such transactions. A business transaction is a transaction, which involves exchange of values between two parties. Every

transaction involves Give and Take aspect. The debit represents Take aspect and credit represents the Give aspect in a transaction. For example, when a computer is purchased for office use for cash, then the delivery of computer represents Take aspect and payment of cash represents Give aspect. Thus , business transactions are exchange of goods or services between two parties and effects of these transactions are recorded in two accounts.

Source Documents and vouchers

All business transactions are based on documentary evidence. A Cash memo showing cash sale, an invoice showing sale of goods on credit, the receipt made out by the payee against cash payment, are all examples of source documents. A document which provides evidence of the transactions is called the Source Document or a voucher. It is the primary evidence in support of a business transaction. A source document is the first record prepared for a business transaction and is the basis for entries in the books of accounts. There are certain items, which has no documentary proof, such as petty expenses. In such case necessary voucher is prepared showing the necessary details. All such documents are kept in a separate file in chronological order and are serially numbered. All recording in books of accounts is done on the basis of accounting vouchers. A Voucher is documentary evidence in support of a transaction. It is a document to record the accounting transaction. A transaction with one debit and one credit is a simple transaction and voucher prepared for such transaction is known as transaction voucher. The format of transaction voucher is as follows:





Fig. 4.1 Specimen of transaction voucher



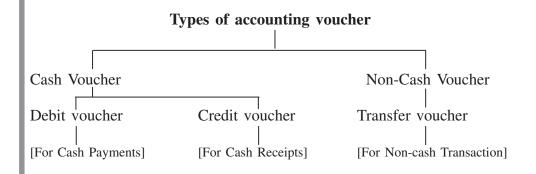


Preparation of Accounting Vouchers

Accounting vouchers are the written documents containing the analysis of business transactions for accounting and recording purpose. These are prepared by the accountant and countersigned by authorised person. Features of Accounting vouchers are as :

- It is a written document.
- It is prepared on the basis of evidence of the transaction.
- It contains an analysis of a transaction i.e. which account is to be debited and which is to be credited.
- It is prepared by an accountant and countersigned by the authorised signatory.

Accounting voucher may be classified as Cash voucher i.e., debit voucher, credit voucher, and non-cash voucher i.e., transfer voucher.



Debit Vouchers

These vouchers are prepared for recording of transactions involving cash payments only. Cash payments in the business are made on account of :

- Expenses Purchases of Goods
- Purchases of Assets Payment to creditors
- Repayment of loans Drawings and advances etc.

All cash payments, one aspect is cash and the other is either the party to whom the payment is made, or an expense or an item of property for which the payment is made. A format of debit voucher is as follows:

		Firm's na	me
		Debit Vouc	her
Vouch	ner No. :		Date:
Credit	t Account:		
Amou	int:		
		Debit acco	unt
S.No.	Account Name	Amount (Rs)	Narration (i.e. Explanation)
Author	ised By:	1	Prepared By:

Fig. 4.2 Specimen of Debit voucher

Illustration 1

On September 21, 2006 M/s Mohit Chemicals received Rs.40000 in Cash and balance amount of Rs.160000 by Banker's Cheque from HT Chemicals Ltd., Prepare Debit Voucher.

Solution:

Mohit chemicals						
Debit Voucher						
Voucher No.: 22 Date: 21.9.2006						
Credit Account: HT Chemicals Ltd						
Amour	nt : Rs. 200000.					
Debit accounts						
S.No.	Account Name	Amount (Rs)	Narration (i.e. Explanation)			
1.	Cash	40000	Received Part payment in cash and			
2.	2.Bank160000balance by bank draft.					
Authorised By: Prepared By:						





Basic Accounting



Credit Vouchers

These vouchers are prepared for recording of transactions involving cashreceipts only. Cash receipts in the business are accepted on account of:

- Cash sales of goods
- cash sales of assets
- revenue income like interest, rent, etc. received in cash
- Cash receipts from debtors.
- Loan taken
- Cash withdrawn from bank
- receipts of advances, etc.

In all cash receipts, one aspect is cash and the other is either person or party from whom cash is received or revenue on account of which cash is received or the property on sale of which cash is received. A format of credit voucher is as follows:

Credit Voucher							
Firm name							
Voucher No. : Date:							
Debit Account:							
Amour	Amount:						
		Credit acco	unt				
S.No.	Account Name	Name Amount (Rs) Narration (i.e. Explanation)					
Authorised By: Prepared By:							

Fig. 4.3 Specimen of Credit voucher

Illustration 2

Rs.25000 Office furniture is purchased from Modern Furniture on July 4, 2006 and Rs.15000 are paid by cash immediately and Rs.10000 is still payable. Prepare Credit Voucher.

Solution:


Credit Voucher							
Firm Name							
Vouche	Voucher No. : 125 Date: July 4,2006						
Debit A	Debit Account: Furniture						
Amoun	t: Rs.25000.						
Credit account							
S.No.	Account Name	Amount (Rs)	Narration (i.e. Explanation)				
L	Cash	15000	Purchase of Office furniture from Modern Furniture. Cash paid. Rs.15000, for the Balance Liability created as per terms of purchase.				
2.	Modern Furniture	10000					
Authoris	ed By:		Prepared By:				

Transfer Vouchers

With the expansion of business, the role of credit transactions is increasing at a fast pace. For recording of these credit transactions, a voucher is prepared known as transfer voucher. These transfer vouchers are prepared to record non-cash transactions of the business involving:

- Credit purchases
- Credit sales
- Return of goods sold
- Return of goods purchased on credit
- Depreciation on Assets
- Bad Debts etc.

These vouchers are prepared both in debit and credit forms simultaneously.



MODULE - 1	Accounting for Business Transactions								
Basic Accounting	Firm name								
	Transfer Voucher								
Notes	Vouche Amoun	er No. : nt:		Date:					
TOLES		Debit account							
	S.No.	Account Name	Amount (Rs)	Narration (i.e. Explanation)					
		1	Credit accou	unt					
	S.No.	Account Name	Amount (Rs)	Narration (i.e. Explanation)					
	Authoris	ed By:	Prepared By:						
		Fig. 4.4	Specimen of Tra	nsfer voucher					
	Illustrat	ion 3							
		ry Mart furnishes	the following i	nformation:					
	April 1,2	2006	-						
	Opening	Balances:							
	(i) Ca	sh	Rs.1	3000					
	(ii) Ba	nk	Rs	.5000					
		rniture	Rs.2	22000					
		nd and Building	Rs.12	25000					
		ade Debtors :							
		neet		.6000					
	Mo	ohan	Rs.1	4000					

(vii) Secured Bank Loan	Rs.70000
(viii) Trade creditors:	
Gopi	Rs.18000
Sumit	Rs.24000
Vipin	Rs.8000

Prepare transfer Voucher.


Solution:

Stationery Mart Transfer Voucher							
Voucher No.Date: April 1,2006Amount:							
	I	Debit accoun	t				
S.No.	Account Name	Amount (Rs)	Narration (i.e. Explanation)				
1	Cash	13000	Opening Balance				
2	Bank	5000	Opening Balance				
3	Furniture	22000	Opening Balance				
4	Land and Building	125000	Opening Balance				
5	Trade debtors:	30000	Opening Balance				
	Puneet 16000						
	Mohan 14000						
I	(Credit accour	nt				
S.No.	Account Name	Amount	Narration (i.e. Explanation)				
1.	Secured Bank Loan	70000	Opening Balance				
2	Trade creditors:						
	Gopi 18000						
	Surnit 24000						
	Vipin 8000	50000	Opening Balance				
3	Capital	120000	Balancing Figure				
			(i.e.240000-120000)				
	Authorised By:		Prepared By:				

MODULE - 1







INTEXT QUESTIONS 4.1

- I. Classify the following into Business and Non-business Transactions:
 - (i) Manav commences business with cash Rs.200000.
 - (ii) He deposits money into bank Rs.160000.
 - (iii) He purchases goods for cash Rs.25000.
 - (iv) He takes out cash from the Shop and hands over to his wife for purchasing household goods Rs.3000.
 - (v) He attends a family function and gets a gift worth Rs.1500.
 - (vi) He pays monthly salary to his business employees Rs.3,000.
- II. Fill in the blanks with suitable word or words:
 - (i) The accounting vouchers are based on
 - (ii) Invoice/bill is a document.

 - (iv) A Credit voucher is prepared for receipts.
 - (v) A debit voucher is prepared for payments.

4.2 ACCOUNTING EQUATION AND EFFECT

The recording of business transactions in the books of account is based on a fundamental equation called Accounting Equation. Whatever business possesses in the form of assets is financed by proprietor or by outsiders. This equation expresses the equality of assets on the one side and other side equity i.e., the claims of outsider [liabilities] and owners or proprietors fund on the other side. In mathematical form,

As an asset is introduced in the business, a corresponding liability also emerges.

Effect of business transactions on accounting equation

These transactions increase or decrease the assets, liabilities, or capital. Every business has some assets. For example, Sunil started business with

cash Rs.3,00,000 as Capital. In this transaction, asset in the form of cash is created for the business. Hence,

Cash (Asset)Capital (Equity)Rs.3,00,000=Rs.3,00,000

Sunil purchased Machinery for Rs.40,000 and Furniture for Rs.20,000. Thus, the position of the assets and capital is as:

Cash	+	Machinery	+	Furniture	=	Capital
2,40,000	+	40,000	+	20,000	=	3,00,000

The above transaction shows that

Assets = Capital	
Or	
Capital = Assets	

Increase or decrease in capital will result in the corresponding increase or decrease in assets. For example Sunil withdrew cash for personal use Rs.5,000. Thus, the position of the assets and capital is as under :


Cash	+	Machinery	+	Furniture	=	Capital	
2,40,000	+	40,000	+	20,000	=	3,00,000	
[-5,000]	+	0	+	0	=	[-5,0001	
2,35,000	+	40,000	+	20,000	=	2.95.000	

Business enterprise borrows money in the form of loan from outsiders to carry on its activities. In other words, every business concern owes money from outsiders. Money borrowed from outsiders is called as liability. For example, Rs.1,50,000 borrowed from Shipra. Thus, the position of the assets and capital is as under

Cash	+	Machinery	+	Furniture	=	Liabilities	+	Capital
2,35,000	+	40,000	+	20,000	=	0		2,95,000
+1,50,000	+	0	+	0	=	1,50,000	+	0
3,85.000	+	40,000	+	20,000	=	1,50,000	+	2,95.000

The fact that business receives funds from proprietors and creditors and retains all of them in the form of assets, can be presented in the terms of an accounting equation as under

MODULE - 1 Basic Accounting



A (T · 1 ·1·.		0 1		
Assets	=	Liabilities	+	Capital	or	A = L + C
		Or				
Liabilities	=	Assets	_	Capital	or	L=A-C
		Or				
Capital	=	Assets	_	Liabilities	or	C = A - L

Expenses and Revenue also affect the accounting equation. Their effect is always on the capital account.

Business concern has to meet some expenses in its normal course of operations such as payment of salary, rent, insurance premium, postage, wages, repairs etc. Payment of these expenses reduces the cash. These expenses reduce the net income of the business. All the income is the income of proprietor, which is added in the capital account, so all these expenses are deducted from the capital account. Similarly, business concern receives some revenues during normal course of operations, such as rent received, commission received, etc. Revenue is added to the cash balance as it is received in terms of cash. Revenue increases the net income of the business and hence, it is added to the capital account. Now, the accounting equation is represented by

Assets	=	Liabilities	+	Capital
+ Revenue [Cash}	=		+	Revenue
- Expenses [Cash]	=		-	Expenses

Accounting equation is thus affected by every business transaction. Any increase or decrease in assets, liabilities, and capital can be identified by preparing accounting equation. It shows that every business transaction satisfies the dual aspect concept of accounting. It also serves as the basis for preparing the Balance Sheet.

Effect of transactions on the accounting equation

You have learnt that assets, liabilities and capital are the three basic elements of every business transaction, and their relationship is expressed in the form of accounting equation which always remains equal. At any point of time, there can be a change in the individual asset, liability or capital, but the two side of the accounting equation always remain equal. Let us verify this fact by taking up some transactions and see how these transactions affect the accounting equation :

1. Namita started business with cash Rs.3,50,000 introduced as capital. Thus the equation is as:

Assets	=	Liabilities	+	Capital
3,50,000	=	0	+	3,50,000

This transaction shows that Rs.3,50,000 have been introduced by Namita in terms of cash, which is the capital for the business concern. Hence on one hand, the asset [cash] has been created to the extent of Rs.3,50,000.

2. She purchased goods for cash Rs. 90,000.

Thus the accounting equation is as :

	Assets	=	Liabilities + Capital
	Cash + Goods		
old equation	3,50,000	=	0 + 3,50,000
Effect of Transaction	-90,000 + 90,000	=	0 + 0
New equation	2,60,000 + 90,000	=	0 + 3.50,000

Goods purchased is an asset and cash paid is also an asset. Hence in this transaction, there is an increase in one asset [Goods] and decrease in the other asset [cash]. There is no change in capital and liabilities. i.e. the other side of the accounting equation.

3. She purchased goods from Mohit for Rs.60,000 on credit


Thus the equation is as:


	Assets				Liabilities	+ Capital
	Cash	+	Goods			
Old equation	2,60,000	+	90,000	=	0	+ 3,50,000
Effect of Transaction	0	+	60,000	=	60,000	+ 0
New equation	2,60,000	+	1,50,000	=	60,000	+ 3.50,000

In this transaction goods have been purchased on credit from Mohit , hence there is an increase in the assets [goods] by Rs.60,000 and also an increase in the liabilities by Rs.60,000 as the business concern now owes money to Mohit.

4. She sold goods to Anish for Rs.40,000 (Cost Rs.25,000) and received Cash Rs.10,000 and balance after one month. Thus the accounting equation is as:

	А	=	Liabilities	+	Capital				
	Cash	+	Goods	+	Debtors				
Old equation	2,60,000	+	1,50,000	+	0	=	60,000	+	3,50,000
Effect of	10,000	+	[-25,0001]	+	30,000	=	0	+	15,000
Transaction									
New equation	2,70,000	+	1,25,000	+	30,000	=	60,000	+	3,65,000





otes

In this transaction goods have been sold on credit and some on cash to Anish, so there is a decrease in the assets [goods] by Rs.25,000, and increase in the assets (Anish) by Rs.30,000 and [Cash] by Rs.10,000. In this process the proprietor has gain an amount of Rs.15,000 which is added to his capital.

5. She paid salaries to employees for Rs.16,000.

	А	=	Liabilities	+	Capital				
	Cash	+	Goods	+	Debtors				
Old equation	2,70,000	+	1,25,000	+	30,000	=	60,000	+	3,65,000
Effect of Transaction	-16,0001	+	0	+	0	=	0	+[-16,0001
New equation	2,54,000	+	1,25,000	+	30,000	=	60,000	+	3,49,000

In this transaction, salaries paid to employees are expenses for the business concern. Salaries are paid in terms of cash, hence cash as an asset is reduced by Rs.16,000 and as all expenses reduce the capital, so capital is also reduced by Rs,16,000.

From the above transactions, it is obvious that how every transaction has its effect on the accounting equation without disturbing the equality of the two sides of the equation.

Illustration 4

Prepare accounting equation from the following Transactions:

		Rs.
1.	Hemant started business with cash	3,00,000
2.	Purchased goods for cash	80,000
3.	Sold goods[costing Rs.30,000] for	45,000
4.	Purchased goods from Monika	70,000
5.	Salary paid	7,000
6.	Commission received	5,000
7.	Paid Cash to Monika in full settlement	69,000
8.	Goods sold to Rahul {Costing Rs.20,000} for	25,000

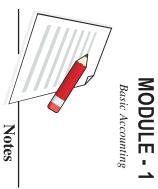
Solu	ition											
S.	Transaction	Assets					=	= Equity				
No		Cash		Goods	Debtors		Total	Liabilities		Capital	Total	
1.	Started business with cash	3,00,000	+	0	+	0	3,00,000	0	+	3,00,000	3,00,000	
2.	Purchased goods for cash	[-80,000]	+	80,000	+	0		0	+	0		
	New Equation	2,20,000	+	80,000	+	0	3,00,000	0	+	3,00,000	3,00,000	
3.	Sold goods for cash	45,000	+	[-30,000]	+	0		0	+	15,000		
	New Equation	2,65,000	+	50,000	+	0	3,15,000	0	+	3,15,000	3,15,000	
4.	Purchased goods from Monika	0	+	70,000	+	0		70,000	+	0		
	New Equation	2,65,000	+	1,20,000	+	0	3,85,000	70,000	+	3,15,000	3,85,000	
5.	Salary paid	[-7,000]	+	0	+	0		0	+	[-7,000]		
	New Equation	2,58,000	+	1,20.000	+	0	3,78,000	70,000	+	3,08,000	3,78,000	
6.	Commission received	5,000	+	0	+	0		0	+	5,000		
	New Equation	2,63,000	+	1,20,000	+	0	3,83,000	70,000	+	3,13,000	3,83,000	
7.	Paid Cash to Monika in	(-69,000)	+	0	+	0		(-70,000)	+	1,000		
	full settlement											
	New Equation	1,94,000	+	1,20.000	+	0	3,14,000	0	+	3,14,000	3,14,000	
8.	Goods sold to Rahul	0	+	[-20,000]	+	25,000		0	+	5,000		
	New Equation	1,94,000	+	1,00,000	+	25,000	3,19,000	0	+	3,19,000	3,19,000	

MODULE - 1 Basic Accounting

Notes

Accounting for Business Transactions

59



Prepare accounting equation from the following Transactions:

Rs.

Illustration 5

- 4. Purc 5. Sala
- 6. Ren
- 8. Goo 7. Paid

Solut	ion											8. Goods sold to Bharti	•	•	5. Salary	4. Purchased	3. Sold	2. Purchased	1. Nutan
S.No	Transaction	A	sse	ts			=	E	Equit	у		ds so	Cash to		y ou	hased	goo	hased	n sta
		Cash		Goods	De	ebtors	Total	Liabilities		Capital	Total	ld to	n to	ived	outstanding		goods[costing Rs.25,000] for	1 goods	started
1.	Started business with cash	4,00,000	+	0	+	0	4,00,000	0	+	4,00,000	4,00,000	Bh	Rohit		ıding	goods for	ostin	ds f	business
2.	Purchased goods from Rohit	0	+	60,000	+	0		60,000	+	0					54	or	g Rs	from	ness
	New Equation	4,00,000	+	60,000	+	0	4,60,000	60,000	+	4,00,000	4,60,000	{Costing	acc			cash	.25,	Rohit	with
3.	Sold goods for cash	22,000	+	[-25,000]	+	0		0	+	[-3,000]		sting	account				000	hit	h ca
	New Equation	4,22,000	+	35,000	+	0	4,57,000	60,000	+	3,97,000	4,57,000] for		cash
4.	Purchased goods for cash	[-50,000]	+	50,000	+	0		0	+	0		Rs.30,000}	I.				cash		
	New Equation	3,72,000	+	85,000	+	0	4,57,000	60,000	+	3,97,000	4,57,000	000					h		
5.	Salary outstanding	0	+	0	+	0		3,000	+	[-3,000]		for							
	New Equation	3,72,000	+	85,000	+	0	4,57,000	63,000	+	394,000	4,57,000								
6.	Rent received	6,000	+	0	+	0		0	+	6,000									
	New Equation	3,78,000	+	85,000	+	0	4,63,000	63,000	+	4,00,000	4,63,000								
7.	Paid Cash to Rohit on	35,000	+	0	+	0		[-35,000]	+	0									
	account											4	ω			5	2)	6(кs. 4,00
	New Equation	3,43,000	+	85,000	+	0	4,28,000	28,000	+	4,00,000	4,28,000	40,000	35,000	6,000	3,000	50,000	22,000	60,000	Ks. 4,00,000
8.	Goods sold to Bharti	0	+	[-30000]	+	40,000		0	+	10,000		0	0	0	0	0	0	0	0
	New Equation	3,43,000	+	55,000	+	40,000	4,38,000	28,000	+	4,10,000	4,38,000								

Solution



Fill in the blanks with suitable word/words:

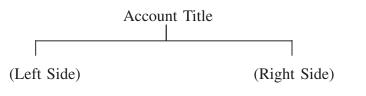
- 1. Accounting equation satisfies the concept of accounting.
- 2. Assets = + Liabilities
- 3. Capital = Assets
- 4. Accounting Equation serves as a basis for preparing
- 5. Liabilities = Capital

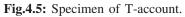
4.3 RULES OF ACCOUNTING


Using Debit and Credit

In Double Entry accounting both the aspects of the transaction are recorded. Every transaction has two aspects and according to this system, both the aspects are recorded. If the business acquires something, it must have been acquired by giving something. While recording each transaction, the total amount debited must be equal to the total amount credited. The terms 'Debit' and 'Credit' indicate whether the transaction is to be recorded on the left hand side or right hand side of the account. In its simplest form, an account looks like the English Language Letter 'T'. Because of its shape, this simple form of account is called T-account (refer figure 4.5) . Have you observed that the T format has a left side and a right side for recording increases and decreases in the item? This helps in ascertaining the ultimate position of each item at the end of an accounting period. For example, if it is an account of a supplier all goods/materials supplied shall appear on the right (Credit) side of the Supplier's account and all payments made on the left (debit) side.

In a'T' account, the left side is called debit (usually abbreviated as Dr.) and the right side is known as credit (as usually abbreviated Cr.).







Basic Accounting



Accounting for Business Transactions

Rules of Accounting

All accounts are divided into five categories for the purpose of recording of the business transactions:

(i) Assets, (ii) Liability, (iii) Capital,

(iv) Expenses/Losses, and (v) Revenues/Gains.

Two Fundamental Rules are followed to record the changes in these accounts:

1. For recording changes in Assets/Expenses/Losses

"Increase in Asset is debited, and decrease in Asset is credited."

"Increase in Expenses/Losses is debited, and decrease in Expenses/ Losses is credited."

2. For recording changes in Liabilities and Capital/Revenue/Gains

"Increase in Liabilities is credited and decrease in Liabilities is debited."

"Increase in Capital is credited and decrease in Capital is debited."

"Increase in revenue/gains is credited and decrease in revenue/gain is debited".

The rules applicable to the five kinds of accounts are summarised in the following chart:

Rules of Accounting

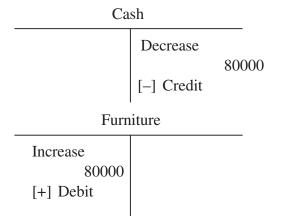
Assets							
(Increase)	(Decrease)						
+ Debit	_ Credit						
Capital							
(Decrease)	(Increase)						
-	+						
Debit	Credit						
Revenue/Gains							
(Decrease)	(Increase)						
-	+						
Debit	Credit						

liabilities								
(Decrease)	(Increase)							
–	+							
Debit	Credit							
Expenses/Losses								
(Increase)	(Decrease)							
+	-							
Debit	Credit							

I. Analysis of Rule Applied to Assets Accounts

Rohan Purchased Furniture for Rs.80,000.

Analysis of Transaction : In this transaction, the affected accounts are Cash account and Furniture account. Cash account is an assets account and has decreased. As per rule if asset decreases the affected account is credited, so cash account credited. Furniture is also an asset and it has increased. As per rule asset if increases the affected account is debited thus furniture account is debited.





II. Analysis of Rule Applied to Liabilities Accounts:

Purchased Machinery for Rs.60,000 on credit from M/s Indian Machinery Mart.

Analysis of Transaction: In this transaction, the two accounts affected are machinery and M/s Indian Machinery Mart. Machinery is an asset, an asset has increased, therefore machinery account is debited. M/s Indian Machinery Mart is the creditor on account of supply of machinery and constitutes, the liability for the buying firm which has increased. Rule is the on increase of liability the concerned account is credited and vice-versa. The M/s Indian Machinery Machinery Mart A/c is credited.

M/s Indian Machinery Mart [Liability]





Basic Accounting

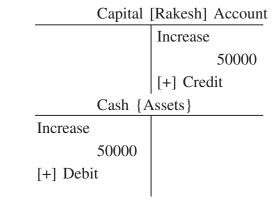


Accounting for Business Transactions

III. Analysis of Rule Applied to Capital Accounts:

Cash of Rs.50,000 introduced in business as Capital by Rakesh.

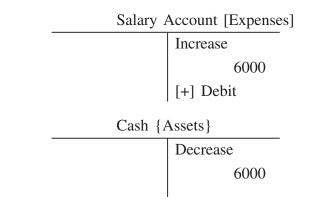
Analysis of Transaction: In this transaction, the two account affected are Cash account and Rakesh [Capital account]. Cash is an asset and Rakesh invested capital. Rule for Capital is that if it increases the account is credited and vice-versa. So capital account here is credited.



IV. Analysis of Rule Applied to Expenses/Losses Accounts:

Paid Rs.6000 to the employees as Salary.

Analysis of Transaction: In this transaction, the two accounts affected are salary account and Cash account. Salary account is an expense and has increased. Cash is an asset and has decreased. Rule regarding expenses/ losses is that if it increases the account debited.



V. Analysis of Rule Applied to Revenue/Profit Accounts:

Received interest for the month Rs.4000.

Analysis of Transaction: In this transaction, the two accounts affected are Interest and Cash. Interest is an item of Income and Cash an item of assets. Rule regarding Revenue/profit is, increase in revenue is credited.

Interest	Account [Revenuel
	Increase
	4000
	[+] Credit
Cash {A	Assets}
Increase	
4000	
[+] Debit	


Illustration 6

From the following transactions, state the titles of the accounts to be affected, types of the accounts and the account to be debited and the account to be credited :


		Rs.	
1.	Ankur started business with cash	600000	
2	Purchased goods for cash	80000	
3.	Paid salaries	10000	
4.	Sold goods to Rohit on credit	60000	
5	Office machine purchased for cash	12000	
6	He took loan from Bank	30,000	
7	He received commission	4,000	
8.	Postage paid	500	
9.	Paid rent	6,000	
10	Received cash from Rohit	60000	

Solution

Trans- action No	Names of accounts		Type of accounts		Rules applicable to A/cs in Debit/Credit items of Increase/Decrease	
	(1)	(2)	(1)	(2)	(1)	(2)
1	Cash	Capital	Asset	Capital	Cash (Increase)	Capital Increase
2	Purchases	Cash	Expense	Asset	Purchase (")	Cash (decrease)
3	Salaries	Cash	Expense	Asset	Salaries (")	Cash (decrease)
4	Rohit	Sales	Asset Debtor	Revenue	Rohit (")	Sales (Increase)
5	Office machine	Cash	Asset	Asset	Office (") machine	Cash (decrease)



Notes



			Ac	counting	g for Business	Transactions
6	Cash	Bank laon	Asset	Liability	Cash (Increase)	Bank loan (Increase)
7	Cash	Commi ssion	Asset	Revenue	Cash (Increase)	Commission (Increase)
8	Postage	Cash	Expense	Asset	Printing and Stationery (Increase)	Cash (decrease)
9	Rent	Cash	Expense	Asset	Rent (Increase)	Cash (decrease)
10	Cash	Rohit	Asset	Asset	Cash (Increase)	Rohit (decrease



INTEXT QUESTIONS 4.3

A list of the accounts is given below. Tick the category to which each of the account belongs:

		Type o	i accoun			
N	lame of Account	Asset	Liability	Capital	Revenue	Expense
(i)	Wages					
(ii)	Building					
(iii)	Office Machine					
(iv)	Cash					
(v)	Mohan (Supplier)					
(vi)	Krishan (Owner)					
(vii)	Radha (Customer)					
(viii)	Interst received					
(ix)	Bank Overdraft					
(x)	Commission Earned					
(xi)	Discount allowed					
		1	1	1	1	

Type of account

4.4 BASES OF ACCOUNTING

As we are aware that one of the most significant functions of accounting is to make us know true and fair amount of profit earned by the business entity in a particular period. This Profit or income figure can be ascertained by following

- (i) Cash Basis of accounting, or
- (ii) Accrual Basis of accounting.

I. Cash Basis of accounting

This is a system in which accounting entries are recorded only when cash is received or paid. Revenue is recognized only on receipt of cash. Similarly, expenses are recorded as incurred when they are paid. The difference between the total revenues and total expenses represents profit or loss of an enterprise for a particular accounting period. Outstanding and prepaid expenses and income received in advance or accrued incomes are not considered.

Outstanding Expenses are those expenses which have become due during the accounting period but which have yet not been paid off. Prepaid Expenses are those expenses which have been paid in advance. Accrued Income means income which has been earned by the business during the accounting period but has not yet become due and therefore has not yet been received. Income received in advance means income which has been received by the business before being earned. Costs incurred during a particular period should be set out against the revenue of the period to ascertain profit or loss.

Advantages: Following are the advantages of adopting cash basis of accounting:


- It is very simple as no adjustment entries are required.
- It appears more objective as very few estimates and personal judgments are required.
- It is more suitable to those entities which have most of the transactions on cash basis.

Disadvantages: Following are the disadvantages of adopting cash basis of accounting:

- It does not give a true and fair view of profit and loss and the financial position of the business unit as it ignores outstanding and prepaid expenses.
- It does not follow the matching concept of accounting.

Illustration 7

During the financial year 2006-07, Mela Ram had cash sales of Rs.580000 and credit sales of Rs.265000. His expenses for the year were Rs.460000 out of which Rs. 60000 are still to be paid. Find out Mela Ram's Income for the year 2006-07 following the cash basis of accounting.







Accounting for Business Transactions

Solution:

	Amount (Rs.)
Revenue (in terms of Cash Inflows)	580000
Less: Expenses (Outflow of cash) (i.e. Rs. 460000- 60000)	400000
Net Income	180000

Note : Credit Sales and Outstanding Expenses are not to be considered under cash basis of accounting.

II Accrual Basis of accounting

Revenue and expense are taken into consideration for the purpose of income determination on the basis of accounting period to which they relate. The accrual basis makes a distinction between actual receipts of cash and the right to receive cash for revenues and the actual payment of cash and the legal obligation to pay expenses. It means the income accrued in the current year becomes the income of the current year whether the cash for that item is received in the current year or it was received in the previous year or it will be received in the next year. The same is true of expense items. Expense item is recorded if it becomes payable in the current year whether it is paid in the current year or it was paid in the previous year or it will be paid in the next year. For example, credit sales are included in the total sales of the period irrespective of the fact when cash on account is received. Similarly, in case the firm has taken benefit of a certain service, but has not paid within that period, the expense will relate to the period in which the service has been utilized and not the period in which the payment for it is made. Following are the advantages :

- It is based on all business transactions of the year and discloses correct profit or loss.
- This method is used in all types of of business units.
- It is more scientific and rational in application.

Following are the disadvantages :

- It is not simple one and requires the use of estimates and personal judgment.
- It fails to disclose the actual cash flows.

Illustration 8

Taking the data given in the Illustration 7, find out the net income of Mela Ram as per accrual basis of accounting.

Solution:

Amount (Rs.)


Total Sales:

Cash Sales (Rs. 580000) + Credit Sales (Rs. 265000)	845000
Less: Total Expenses for the year 2006-07	460000
Net Income	385000

Note: Outstanding Expenses of Rs. 60000 relate to this accounting year and hence are to be charged to the revenues of this current year. Similarly, credit sales of Rs. 265000 are considered for this year as the transaction took place during this current year.

Basis of Difference	Accrual Basis of accounting	Cash Basis of accounting			
1. Prepaid, Outstanding and received in advance items	There may be outstanding expense, prepaid expenses, accrued income and income received in advance in the Balance sheet.	There is no outstanding expense, prepaid expenses, accrued income and income received in advance in the Balance Sheet			
2. Effect on income of prepaid expenses and accrued income	Income statement will show relatively higher income if there are items of prepaid expenses and accrued income.	Income statement will show relatively lower income if there are items of prepaid expenses and accrued income			
3. Effect of outstanding expenses and unearned income	Income statement will show a lower income if there are items of outstanding expenses and unearned income	Income statement will show a higher income if there are items of outstanding expenses and unearned income			
4. Legal Position	Companies Act 1956 recognizes this basis of accounting.	Companies Act 1956 does not recognize this basis of accounting.			
5. Option regarding valuation of inventories and methods of depreciation	The business unit has the option to value the inventories at cost or market, whichever is less of depreciation.	No such option is available in regard to inventory valuation and method of depreciation.			
6. Reliable	It is a reliable basis of accounting as it records all cash as well credit transactions. It ascertains true profit or loss.	It is not a reliable basis of accounting as only cash transactions are recorded. It fails to ascertain true profit or loss.			
7. Users	A business unit with a profit motive ascertains its profit or loss as per accrual basis.	Professional people, small ventures of temporary nature, some Not- for-Profit Organizations ascertain their profit or loss as per cash basis.			

 Table 4.1 Difference between accrual basis of accounting and cash basis of accounting





Double Entry Mechanism

Double Entry Mechanism entails recording of transactions keeping in mind the debit and credit aspect of the transaction. To record every transaction, one account is debited and the other is credited. This is based on the principle 'every debit has a credit'. The Double entry Book-Keeping seeks to record every transaction in money or money's worth in its dual aspect. The advantages of double entry mechanism are :

- Systematic Record: It records, classifies, and synthesizes the business transaction in a systematic manner. It provides reliable information for sound decision making. It meets the needs of users of accounting information.
- Complete Record: It maintains complete record of a business transaction. It records both the aspects of the transaction with narration.
- Accurate records: By Preparing a Summarised Statement of Account the arithmetical accuracy of the records can be checked.
- Operational Results: By preparing Income statement (Profit and Loss Account) the business can know profit or loss due to its operations during an accounting period.
- Financial Position: By preparing Position Statement (Balance Sheet) the business can know what it owns and what it owes to others. What are its assets and what are its Liabilities and Capital.
- Possibility of Fraud: Possibility of Frauds is minimized as complete information is recorded under this system.

INTEXT QUESTIONS 4.4

- I. Answer the following with reference to cash basis of accounting
 - (i) How it is simple?

As

(ii) How it is more objective?

As

(iii) To which business with it is more suitable?

Which

(iv) Which is the concept of accounting it does not follow?

The

(v) Credit sales of Rs.10000 taken into account for calculating profit.

- II. Answer the following question referring to double entry mechanism:
 - (i) How possibility of frauds are minimised.
 - (ii) How can arithmetically accuracy of the records can be checked?
 - (iii) Name the concept on which to record every transaction one account is debited and other is credited is based.



WHAT YOU HAVE LEARNT

• Business Transaction

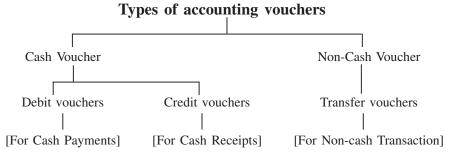
A business transaction is a transaction, which involves exchange of values between two parties. Every transaction involves Give and Take aspect.

• Source Documents and vouchers

All business transactions are based on documentary evidence. A Cash memo showing cash sale, an invoice showing sale of goods on credit, the receipt made out by the payee against cash payment, are all examples of source documents. A Voucher is documentary evidence in support of a transaction.

• Types of Accounting Vouchers

Accounting vouchers are the written documents, containing the analysis of business transactions for accounting and recording purpose.



• Accounting Equation

The recording of business transaction in the books of account is based on a fundamental equation called Accounting Equation.

Assets = liabilities + Capital

MODULE - 1 Basic Accounting Notes

Basic Accounting



Notes

Rules of Accounting Using Debit and Credit

Two Fundamental Rules are followed to record the changes in these accounts:

For recording changes in Assets/Expenses/Losses

"Increase in Asset is debited, and decrease in Asset is credited."

"Increase in Expenses/Losses is debited, and decrease in Expenses/ Losses is credited."

- For recording changes in Liabilities and Capital/Revenue/Gains
 - "Increase in Liabilities is credited and decrease in Liabilities is (i) debited."
 - (ii) "Increase in Capital is credited and decrease in Capital is debited."
 - "Increase in revenue/gains is credited and decrease in revenue/ (iii) gain is debited".
- There can be two basis of Accounting (i) Cash basis and (ii) Accrual basis.

In cash basis accounting entries are recorded only when cash is received or paid.

In accrual basis of accounting revenue and expense are taken into consideration for the purpose of income determination on the basis of accounting period to which they relate.

Double Entry Book Keeping Mechanism:

Double Entry Book Keeping Mechanism entails recording of transactions keeping in mind the debit and credit aspect of the transaction.



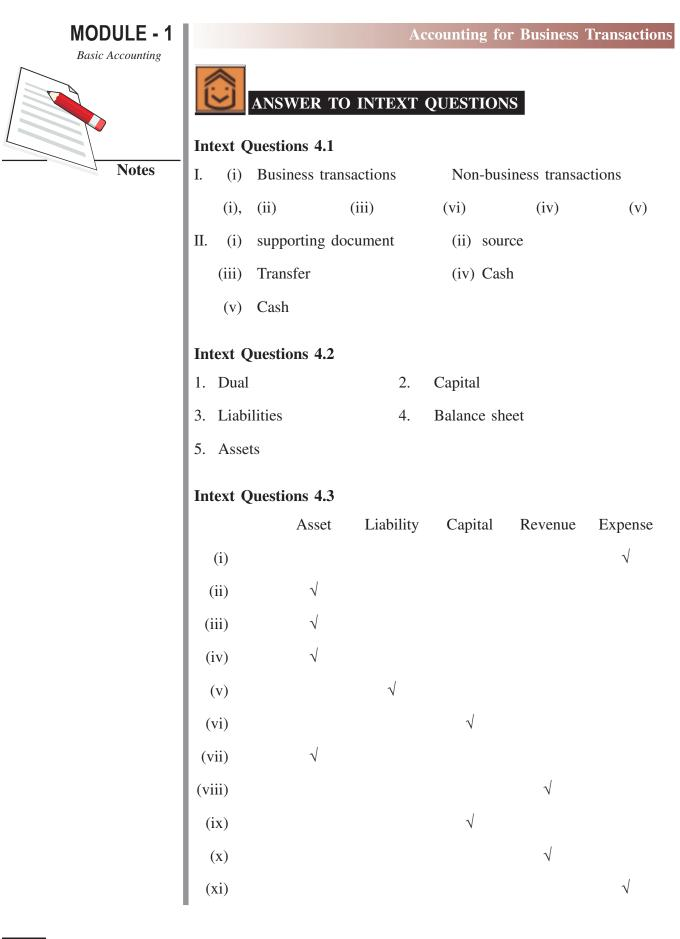
- 1. State the meaning of business transaction.
- 2. What is accounting voucher ? Explain in brief different types of accounting vouchers.
- 3. State the fundamental rules followed to record the changes in various accounts.

- 4. Explain in brief cash basis of accounting and differentiate it with accrual basis of accounting.
- 5. What is double entry mechanism? Give its advantages.
- 6. "Accounting equation remains intact under all circumstances" Justify the statement with the help of example.
- 7. Prepare accounting equation on the basis of the following :
 - (i) Anup started business with cash Rs.250,000
 - (ii) Purchased goods for cash Rs.35000
 - (iii) Purchased office furniture for cash Rs.12000
 - (iv) Paid rent Rs.7000
 - (v) Sold goods (costing Rs.30000) for Rs.50000 for cash
- 8. Show the accounting equation on the basis of the following transactions

(i)	Manu started business			
	Cash	600000		
	Goods	100000		
(ii)	Purchased office machine for cash	90000		
(iii)	Sold goods (costing Rs 60000) for credit to Asha			
(iv)	Purchased building for cash	130000		
(v)	Cash received from Ashu	80000		
(vi)	Purchased goods on credit to M/S Ashok Trader for	70000		
(vii)	Salaries paid	6000		
(viii)	Insurance prepaid	10000		
(ix)	cash paid to M/s Ashok traders in full settlement	68000		
9. Prepare necessary accounting vouchers from the following trans				
(i)	Building purchased for Rs.600000			
(ii)	Goods sold on credit to M/s Reema Trader Rs.110000			
(iii)	Salary paid to Rs.100000			
(iv)	Withdrew cash for personal use Rs.6000			
(v)	Cash receipts from debtors M/s Ankit Bros Rs.22000			

MODULE - 1 Basic Accounting

Notes



Intext Questions 4.4

- I. (i) No adjustment entries are required
 - (ii) Very few estimates and personal judgement are required.
 - (iii) Have most of the transactions on cash basis
 - (iv) Matching concept
 - (v) Should not
- II. (i) As complete information is recorded under this system
 - (ii) By preparing summarised statement of account.
 - (iii) Every debit has a credit.

Answers to Terminal Questions

- 7. Assets Cash Rs 246000 + Goods Rs 5000 + Office furniture Rs 12000
 = Capital Rs 263000
- 8. Assets cash Rs 376000 + Goods Rs 110000, Office machine Rs 90000
 + Building Rs 130000 + Prepaid insurance Rs 10000 = liabilities Rs 716000

